# NEW CONSTRUCTION SMALL SHOPS

2,000 - 7,000 SF AVAILABLE | FOR LEASE





### **PROPERTY HIGHLIGHTS:**

- Join
- 2,000 7,000 SF For Lease ENDCAP AVAILABLE
- Estimated delivery date in Summer 2022
- High traffic corridor at McKinley Ave & Grape Road oMcKinley Ave – 22,667 VPD oGrape Road – 14,367 VPD
- Retail corridor anchored by Kroger, Planet Fitness, Big Lots, Harbor Freight, Dunham's Sports, and more

## **DEMOGRAPHICS:**



POPULATION:

1 MILE: 13,525 | 3 MILE: 80,910 | 5 MILE: 167,249



AVG HH INCOME:

Ardmore

(31)

1 MILE: \$55,293 | 3 MILE: \$65,128 | 5 MILE: \$72,778

Georgetown

Notre Dame

Roseland

South Bend

Gulivoire Park

(23)

**SUBJECT** 

PROPERTY

Mishawaka

(20)

(331)



**HOUSEHOLDS:** 

1 MILE: 6,102 | 3 MILE: 32,859 | 5 MILE: 66,678

CONTACT: Amy Tharp

T: 317-472-1800

E: Amy@VeritasRealty.com

**Andrew Demaree** 

T: 317-472-1800 E: Ademaree@VeritasRealty.com FOR LEASE

www.VeritasRealty.com

2,000 - 7,000 SF AVAILABLE | FOR LEASE

MARKET AERIAL

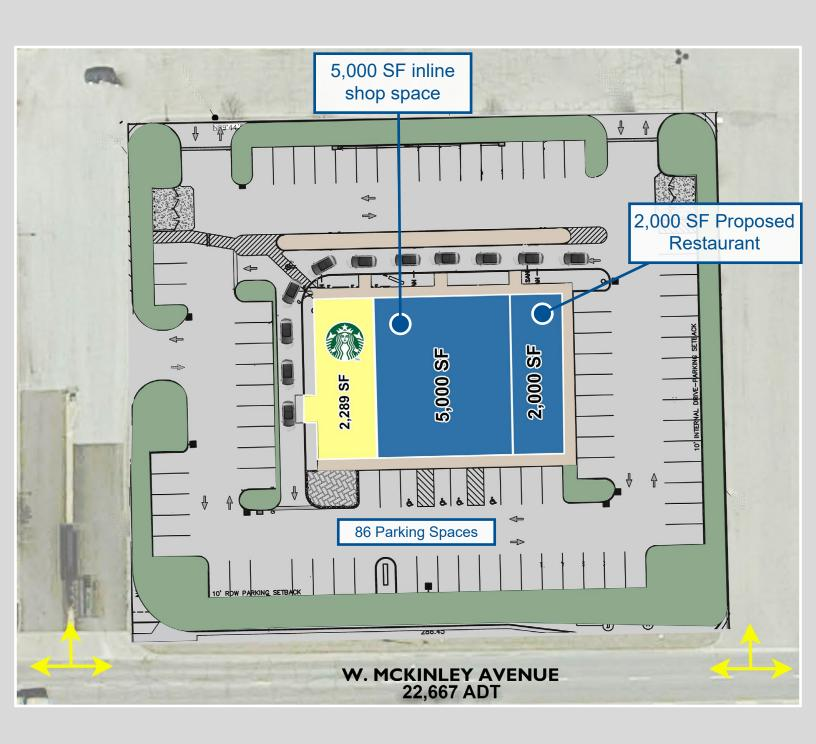




# **NEW CONSTRUCTION SMALL SHOPS**

2,000 - 7,000 SF AVAILABLE | FOR LEASE

SITE PLAN



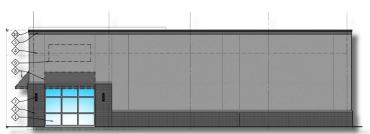


## **NEW CONSTRUCTION SMALL SHOPS**

2,000 - 7,000 SF AVAILABLE | FOR LEASE

**ELEVATIONS** 

## **EAST ELEVATION**



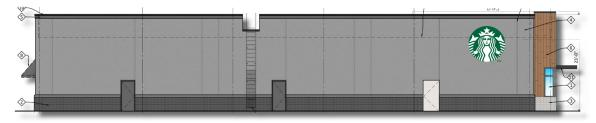
### **WEST ELEVATION**



### **SOUTH ELEVATION**



### **NORTH ELEVATION**



Information within this brochure has been obtained from sources believed reliable, but we make no representations or warranties, expressed or implied, as to the accuracy of the information. Prospective tenant and tenant representatives must verify the information and bears all risk for any inaccuracies as it relates to property and market information.

CHAIN\_INKS
RETAIL ADVISORS

CONTACT:

Amy Tharp

T: 317-472-1800

E: Amy@VeritasRealty.com

**Andrew Demaree** 

T: 317-472-1800

E: Ademaree@VeritasRealty.com

